

The Reliable Supplier for Power System Solution



DIESEL GENERATOR SETS

R-P Series Powered by Perkins Engines

R-P150D5/S

50_{Hz}

Output Ratings

Three-Phase, 50Hz, 1500RPM				
0	Prime Power		Standby Power	
Output	150kVA / 120kW		165kVA / 132kW	
Voltage (V)	Frequency (Hz)	Cur	rent(A)	Power Factor
380/220	50		228	0.8
400/230	50		217	0.8
415/240	50		209	0.8

Performance Data

Engine Brand & Model		Perkins & 1106A-70TAG2
Alternator Brand & Model		STAMFORD & UCI274F
Control Sy	stem	DSE4620 / DSE8610
Circuit Breaker Typ	be (Standard)	3 Pole MCCB
Fuel Consumption (l/hr)	100% Load	33.4
	75% Load	24.7
	50% Load	16.4
	25% Load	9.1

Prime Power-Continuous duty operation, under variable load 24/24h -10% over load permissible 1 hour/12 hours

Ambient reference conditions: 1,000 mbar, 25°C, 60% relative humidity Standby Power Standby duty, operation under variable load, without

Features

Over load.

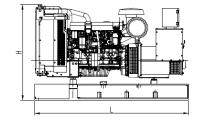
1)

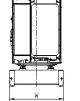
2)

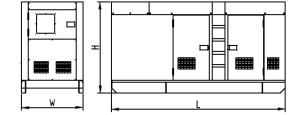
- Strong power, high torque, easy to maintain, easy to start;
- Low noise, low emissions;
- Cabinet made of high quality sheet metal, corrosion-resistant, scratch-resistant;
- Canopy sealing performance, high waterproof, dust-proof, rain, dust and other difficult to access;
- Omni-directional control, easy connection and simple;
- Cranes, fork, pull, drag, easy transportation;
- ≥8-hour fuel tanks;
- Open type with 40°C radiator, Soundproof type with 50°C radiator

Dimensions and Weights

Content		Open Sets	Soundproof Sets
	L	2500	3330
Dimensions: (mm)	W	915	1160
	н	1570	1500
We	eight (kg)	1800	2450









The Reliable Supplier for Power System Solution

Engine Brand / Model & Perkins / 1106A-70TAG2

No. of Cylinders / Alignment	6 / In Line	Gross Engine	Prime	131
Cycle	4 Stroke	Power (kW)	Standby	144.1
Bore / Stroke	105 mm / 135 mm	Compression Ratio		16 : 1
Induction	NA	Displacement (L)		7.01
Cooling Method	Water	Governing Type		Mechanical
Lubricant Oil	15W40-CF4	Net weight (kg)		788
Lubricant Oil Capacity(L)	16.5	Coolant Capacity(L)		21

Alternator Brand / Model & STAMFORD / UCI274F

Rated Capacity(kVA)	160	A.V.R. Model	SX460
Rated Power(kW)	128	Voltage Regulation (no load- full load)	± 1.0%
THF(BS EN60034 – 1)	<2%	Underspeed Protection	Standard
Bearing Number	Single	Protection	IP23
Windings	100% Copper	Phase Sequence	A(U), B(V), C(W)
Silicon Steel Core Processing	One Piece Punching	TIF(NEMA MG 1-22)	<50
Insulation Class	Н	Excitation System	Self-excited, SHUNT
Winding Pitch	2/3	Ambient Temp.	50 °C
Amortisseur Winding	Full	Stator Rated Temp.	125 °C

Control System:



DSE4620



DSE8610

- Monitoring engine speed, oil pressure, coolant temperature, frequency, voltage, current, power and fuel level, the modules will give comprehensive engine and alternator protection. This will be indicated on the largest back-lit LCD icon display in its class via an array of warning, electrical trip and shutdown alarms.
- Alternator sensing, engine support for diesel, gas and petrol engines all in one variant. With a number of flexible inputs, outputs and protections, the modules can be easily adapted to suit a wide range of applications including lighting towers with the added option for staged loading outputs.
- Through USB Communication both modules can be easily configured using the DSE Configuration Suite PC Software or can be fully configured through the module's front panel editor.
- The DSE8610 is an easy to use multi-generator loadshare system, designed to synchronise up to 32 generators including electronic and non-electronic engines.
- The DSE8610 monitors the generator and indicates operational status and fault conditions, automatically starting or stopping the engine on load demand or fault condition.
- System alarms are annunciated on the LCD screen (multiple language options available), illuminated LED and audible sounder.
- The event log will record 250 events to facilitate easy maintenance. An extensive number of fixed and flexible monitoring, metering and protection features are included as well as comprehensive communication and system expansion options.

RCGP57WER

The Reliable Supplier for Power System Solution

Documents

- Engine parts manual and original data
- Alternator original data
- Controller system original data
- Generator set factory test report

- Generator set maintenance record manual
- Generator set instruction manual
- Generator combination certificate

Optional

Engine	Controller System
Water heater	Compartment operation remote control system
• Fuel heater	With three remote control screen
• Oil heater	Auto Transfer Switch
Secondary silencer	Multiple units are automatically connected in synchronize
Water separator	Centralized monitoring
Alternator	Others
Anti condensation heater	Separate fuel Tank
 Permanent magnet generator (PMG) 	Buried storage tank
• Drop CT(Paralleling)	Fully automatic oil supply system
• Other alternator temperature rise level	Remote water tank
• Stator winding temperature sensor RTD	Waterproof Type genset
Bearing temperature sensor RTD	Trailer Type genset
• Air filter	Soundproof Type genset
	Open Type genset

Service Commitment

- The products provided are all new products. each gensets undergoes strict factory inspection.
- Products are provided with "three guarantees" service, the period is 12 months after the unit is adjusted and the accumulated running time is 1000 hours, whichever comes first.
- The services and accessories of products can be obtained from the after-sales service department (86-510-83781999-1009).





)

E-Mail: info@rcgpower.com

We reserve the right to make changes in model,

technical specification, color, configuration and accessories without prior notice. Please contact the us before ordering.