



### **DIESEL GENERATOR SETS**

R-MYC Series
Powered by YUCHAI MTU Engines

# R-MYC1500D5/S

**50**<sub>4</sub>

- Ambient reference conditions: 1,000 mbar, 25°C, 60% relative humidity
- Standby Power Standby duty, operation under variable load, without Over load;
- Prime Power-Continuous duty operation, under variable load 24/24h
   -10% over load permissible 1 hour/12 hours

# **Output Ratings**

Three-Phase, 50Hz, 1500RPM		
Output	Prime Power	Standby Power
Output 1500 kVA / 1200	1500 kVA / 1200 kW	1650 kVA / 1320 kW

Voltage (V)	Frequency (Hz)	Current(A)	Power Factor
380/220	50	2279	0.8
400/230	50	2165	0.8
415/240	50	2087	0.8

#### **Features**

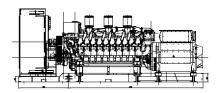
- Strong power, high torque, easy to maintain, easy to start;
- Low noise. low emissions:
- Cabinet made of high quality sheet metal, corrosion-resistant, scratch-resistant;
- Canopy sealing performance, high waterproof, dust-proof, rain, dust and other difficult to access;
- Omni-directional control, easy connection and simple;
- Cranes, fork, pull, drag, easy transportation;
- ≥8-hour fuel tanks;
- Open type with 40°C radiator, Soundproof type with 50°C radiator

#### **Performance Data**

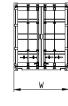
Engine Brand & Model		YUCHAI MTU &
		12V4000G23F
Alternator Brand & Model		STAMFORD & S7L1D-C4
Control System		DSE7320 / DSE8610
Circuit Breaker Type		3 Pole MCCB
(Optional)		3 Pole ACB
Fuel	100% Load	300.6
. 5.5.	75% Load	232.6
Consumption	50% Load	161.4
(l/hr)	25% Load	93.4

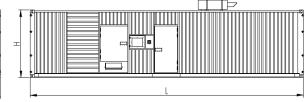
# **Dimensions and Weights**

C	Content	Open Sets	Soundproof Sets (40HP)
	L	5150	12192
Dimensions: (mm)	W	2230	2438
	Н	2550	2896
We	eight (kg)	10200	11900











## Engine Brand / Model & YUCHAI MTU / 12V4000G23F

No. of Cylinders / Alignment	12 / V	Gross Engine	Prime	1420
Cycle	4 Stroke	Power (kW)	Standby	1
Bore / Stroke	170 mm / 210 mm	Compression Ratio		16.4:1
Induction	TCA	Displacement (L)		57.2
Cooling Method	Water	Governing Type		E
Lubricant Oil	15W40-CF4	Net weight (kg)		6200
Lubricant Oil Capacity(L)	200	Coolant Capacity(L	)	160

#### Alternator Brand / Model & STAMFORD / S7L1D-C4

Rated Capacity (kVA)	1550	A.V.R. Model	MX322
Rated Power(kW)	1240	Voltage Regulation (no load- full load)	± 1.0%
THF(BS EN60034 – 1)	<2%	Underspeed Protection	Standard
Bearing Number	Single	Protection	IP23
Windings	100% Copper	Phase Sequence	A(U), B(V), C(W)
Silicon Steel Core Processing	One Piece Punching	TIF(NEMA MG 1-22)	<50
Inculation Class	Н	Evaluation System	Self-excited,
Insulation Class	П	Excitation System	SHUNT
Winding Pitch	2/3	Ambient Temp.	50 °C
Amortisseur Winding	Full	Stator Rated Temp.	125 °C

## **Control System:**



**DSE7320** 

**DSE8610** 

- Monitoring an extensive number of engine parameters, the modules will display warnings, shutdown and engine status information on the back-lit LCD screen, illuminated LEDs, remote PC and via SMS text alerts (with external modem).
- The DSE7320 will also monitor the mains (utility) supply. The modules include USB, RS232 and RS485 ports as well as dedicated DSENet® terminals for system expansion.
- Both modules are compatible with electronic (CAN) and non-electronic (magnetic pick-up/alternator sensing) engines and offer an extensive number of flexible inputs, outputs and extensive engine protections so the system can be easily adapted to meet the most demanding industry requirements.
- The extensive list of features includes enhanced event and performance monitoring.
- The DSE8610 is an easy to use multi-generator loadshare system, designed to synchronise up to 32 generators including electronic and non-electronic
- The DSE8610 monitors the generator and indicates operational status and fault conditions, automatically starting or stopping the engine on load demand or fault condition.
- System alarms are annunciated on the LCD screen (multiple language options available), illuminated LED and audible sounder.
- The event log will record 250 events to facilitate easy maintenance. An extensive number of fixed and flexible monitoring, metering and protection features are included as well as comprehensive communication and system expansion options.



#### The Reliable Supplier for Power System Solution

#### **Documents**

Engine parts manual and original data	Generator set maintenance record manual
Alternator original data	Generator set instruction manual
Controller system original data	Generator combination certificate
Generator set factory test report	

# **Optional**

Engine	Controller System
Water heater	Compartment operation remote control system
Fuel heater	With three remote control screen
Oil heater	Auto Transfer Switch
Secondary silencer	Multiple units are automatically connected in synchronize
Water separator	Centralized monitoring
Alternator	Others
Anti condensation heater	Separate fuel Tank
Permanent magnet generator (PMG)	Buried storage tank
3 3 ( - /	Buriou storage tarik
Drop CT( Paralleling)	Fully automatic oil supply system
Drop CT( Paralleling)	Fully automatic oil supply system
<ul><li>Drop CT( Paralleling)</li><li>Other alternator temperature rise level</li></ul>	<ul> <li>Fully automatic oil supply system</li> <li>Remote water tank</li> </ul>
<ul> <li>Drop CT( Paralleling)</li> <li>Other alternator temperature rise level</li> <li>Stator winding temperature sensor RTD</li> </ul>	<ul> <li>Fully automatic oil supply system</li> <li>Remote water tank</li> <li>Waterproof Type genset</li> </ul>

## **Service Commitment**

- The products provided are all new products. each gensets undergoes strict factory inspection.
- Products are provided with "three guarantees" service, the period is 12 months after the unit is adjusted and the accumulated running time is 1000 hours, whichever comes first.
- The services and accessories of products can be obtained from the after-sales service department (86-510-83781999-1009).





E-Mail: info@rcgpower.com

We reserve the right to make changes in model, technical specification, color, configuration and accessories without prior notice. Please contact the us before ordering.

