



# **DIESEL GENERATOR SETS**

R-P Series Powered by Perkins Engines

**R-P500/S** 

50<sub>Hz</sub>

#### **Output Ratings**

Three-Phase, 50Hz, 1500RPM				
Quitout	Prime Power		Standby Power	
Output	Output 500kVA / 400kW		550kVA / 440kW	
Voltage (V)	Frequency (Hz)	Cur	rent(A)	Power Factor
380/220	50		760	0.8
400/230	50	,	722	0.8
415/240	50		696	0.8

#### **Performance Data**

Engine Brand & Model		Perkins & 2506C-E15TAG2 L	
Alternator Brand & Model		Leroy Somer & TAL-A473-C	
Control S	system	DSE7320 / DSE8610	
Circuit Breaker Type (Standard)		3 Pole MCCB	
Fuel	100% Load	106	
Consumption	75% Load	81	
(l/hr)	50% Load	55	
	25% Load	1	

## Features

Over load.

1)

2)

3)

• Strong power, high torque, easy to maintain, easy to start;

-10% over load permissible 1 hour/12 hours

- Low noise, low emissions;
- Cabinet made of high quality sheet metal, corrosion-resistant, scratch-resistant;
- Canopy sealing performance, high waterproof, dust-proof, rain, dust and other difficult to access;

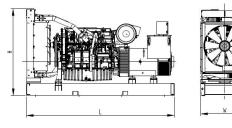
Ambient reference conditions: 1,000 mbar, 25°C, 60% relative humidity Standby Power Standby duty, operation under variable load, without

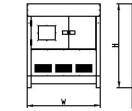
Prime Power-Continuous duty operation, under variable load 24/24h

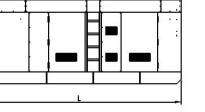
- Omni-directional control, easy connection and simple;
- Cranes, fork, pull, drag, easy transportation;
- ≥8-hour fuel tanks;
- Open type with 40°C radiator, Soundproof type with 50°C radiator

#### **Dimensions and Weights**

C	ontent	Open Sets	Soundproof Sets
	L	3200	4530
Dimensions: (mm)	W	1120	1700
	н	2050	2060
We	ight (kg)	3450	3900









#### The Reliable Supplier for Power System Solution

### Engine Brand / Model & Perkins / 2506C-E15TAG2 L

No. of Cylinders / Alignment	6 / In Line	Gross Engine	Prime	451
Cycle	4 Stroke	Power (kW)	Standby	495
Bore / Stroke	137 mm / 171 mm	Compression Ratio		16 : 1
Induction	TC	Displacement (L)		15
Cooling Method	Water	Governing Type		ECM
Lubricant Oil	15W40-CF4	Net weight (kg)		1633
Lubricant Oil Capacity (L)	62	Coolant Capacity (L)		58

# Alternator Brand / Model & Leroy Somer / TAL-A473-C

Rated Capacity(kVA)	500	A.V.R. Model	R150
Rated Power(kW)	400	Voltage Regulation (no load- full load)	± 1.0%
THF(BS EN60034 – 1)	<2%	Underspeed Protection	Standard
Bearing Number	Single	Protection	IP23
Windings	100% Copper	Phase Sequence	A(U), B(V), C(W)
Silicon Steel Core Processing	One Piece Punching	TIF(NEMA MG 1-22)	<50
Insulation Class	Н	Excitation System	Self-excited, SHUNT
Winding Pitch	2/3	Ambient Temp.	50 °C
Amortisseur Winding	Full	Stator Rated Temp.	125 °C

# **Control System:**



DSE7320



DSE8610

- Monitoring an extensive number of engine parameters, the modules will display warnings, shutdown and engine status information on the back-lit LCD screen, illuminated LEDs, remote PC and via SMS text alerts (with external modem).
- The DSE7320 will also monitor the mains (utility) supply. The modules include USB, RS232 and RS485 ports as well as dedicated DSENet® terminals for system expansion.
- Both modules are compatible with electronic (CAN) and non-electronic (magnetic pick-up/alternator sensing) engines and offer an extensive number of flexible inputs, outputs and extensive engine protections so the system can be easily adapted to meet the most demanding industry requirements.
- The extensive list of features includes enhanced event and performance monitoring.
- The DSE8610 is an easy to use multi-generator loadshare system, designed to synchronise up to 32 generators including electronic and non-electronic engines.
- The DSE8610 monitors the generator and indicates operational status and fault conditions, automatically starting or stopping the engine on load demand or fault condition.
- System alarms are annunciated on the LCD screen (multiple language options available), illuminated LED and audible sounder.
- The event log will record 250 events to facilitate easy maintenance. An extensive number of fixed and flexible monitoring, metering and protection features are included as well as comprehensive communication and system expansion options.

# RCGP57WER

#### The Reliable Supplier for Power System Solution

#### **Documents**

Engine parts manual and original data
 Alternator original data
 Controller system original data
 Generator set instruction manual
 Generator set factory test report
 Generator set factory test report

# Optional

Engine	Controller System
Water heater	Compartment operation remote control system
Fuel heater	With three remote control screen
Oil heater	Auto Transfer Switch
Secondary silencer	Multiple units are automatically connected in synchronize
Water separator	Centralized monitoring
Alternator	Others
Anti condensation heater	Separate fuel Tank
<ul> <li>Permanent magnet generator (PMG)</li> </ul>	Buried storage tank
Drop CT( Paralleling)	Fully automatic oil supply system
Other alternator temperature rise level	Remote water tank
Stator winding temperature sensor RTD	Waterproof Type genset
Bearing temperature sensor RTD	Trailer Type genset
Air filter	Soundproof Type genset
	Open Type genset

## Service Commitment

- The products provided are all new products. each gensets undergoes strict factory inspection.
- Products are provided with "three guarantees" service, the period is 12 months after the unit is adjusted and the accumulated running time is 1000 hours, whichever comes first.
- The services and accessories of products can be obtained from the after-sales service department (86-510-83781999-1009).





$\left( \right)$	

E-Mail: info@rcgpower.com

We reserve the right to make changes in model,

technical specification, color, configuration and accessories without prior notice. Please contact the us before ordering.