



DIESEL GENERATOR SETS

R-P Series
Powered by Perkins Engines

R-P200D5/S

50_{Hz}

- Ambient reference conditions: 1,000 mbar, 25°C, 60% relative humidity
- 2) Standby Power Standby duty, operation under variable load, without Over load;
- 3) Prime Power-Continuous duty operation, under variable load 24/24h
 -10% over load permissible 1 hour/12 hours

Output Ratings

Т	hree-Phase, 50	Hz,	1500R	RPM
Output	Prime Power		Standby Power	
Output	200kVA / 160k\	N	220	kVA / 176kW
Valtage (VV)	Fraguency (Hz)	Cur	rent(A)	Dawer Factor
Voltage (V)	Frequency (Hz)	Curi	ent(A)	Power Factor
380/220	50	;	304	0.8
400/230	50		289	0.8
415/240	50		278	0.8

Features

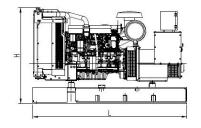
- Strong power, high torque, easy to maintain, easy to start;
- Low noise, low emissions;
- Cabinet made of high quality sheet metal, corrosion-resistant, scratch-resistant;
- Canopy sealing performance, high waterproof, dust-proof, rain, dust and other difficult to access;
- Omni-directional control, easy connection and simple;
- Cranes, fork, pull, drag, easy transportation;
- ≥8-hour fuel tanks;
- Open type with 40°C radiator, Soundproof type with 50°C radiator

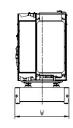
Performance Data

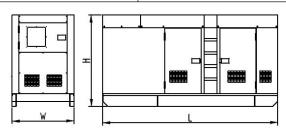
Engine Bran	d & Model	Perkins & 1206A-E70TTAG1	
Alternator Brand & Model		Leroy Somer & TAL-A44-M	
Control System		DSE4620 / DSE8610	
Circuit Brea (Stand	7.	3 Pole MCCB	
Fuel	100% Load	45.8	
Fuel	75% Load	34.7	
Consumption (l/hr)	50% Load	23.5	
(1/111)	25% Load	13.1	

Dimensions and Weights

C	Content	Open Sets	Soundproof Sets
	L	2500	3730
Dimensions: (mm)	W	915	1450
	Н	1570	1910
We	eight (kg)	2000	3400









Engine Brand / Model & Perkins / 1206A-E70TTAG1

No. of Cylinders / Alignment	6 / In Line	Gross Engine	Prime	185.8
Cycle	4 Stroke	Power (kW) Standby		204.2
Bore / Stroke	105 mm / 135 mm	Compression Ratio		15.8 : 1
Induction	NA	Displacement (L)		7.01
Cooling Method	Water	Governing Type		Mechanical
Lubricant Oil	15W40-CF4	Net weight (kg)		807.7
Lubricant Oil Capacity(L)	13-16	Coolant Capacity (L)		25

Alternator Brand / Model & Leroy Somer / TAL-A44-M

Rated Capacity (kVA)	192	A.V.R. Model	R120
Rated Power(kW)	154	Voltage Regulation (no load- full load)	± 1.0%
THF(BS EN60034 – 1)	<2%	Underspeed Protection	Standard
Bearing Number	Single	Protection	IP23
Windings	100% Copper	Phase Sequence	A(U), B(V), C(W)
Silicon Steel Core Processing	One Piece Punching	TIF(NEMA MG 1-22)	<50
Insulation Class	н	Excitation System	Self-excited,
IIISulation Class	П		SHUNT
Winding Pitch	2/3	Ambient Temp.	50 °C
Amortisseur Winding	Full	Stator Rated Temp.	125 °C

Control System:



DSE4620



DSE8610

- Monitoring engine speed, oil pressure, coolant temperature, frequency, voltage, current, power and fuel level, the modules will give comprehensive engine and alternator protection. This will be indicated on the largest back-lit LCD icon display in its class via an array of warning, electrical trip and shutdown alarms.
- Alternator sensing, engine support for diesel, gas and petrol engines all in one variant. With a number of flexible inputs, outputs and protections, the modules can be easily adapted to suit a wide range of applications including lighting towers with the added option for staged loading outputs.
- Through USB Communication both modules can be easily configured using the DSE Configuration Suite PC Software or can be fully configured through the module's front panel editor.
- The DSE8610 is an easy to use multi-generator loadshare system, designed to synchronise up to 32 generators including electronic and non-electronic engines.
- The DSE8610 monitors the generator and indicates operational status and fault conditions, automatically starting or stopping the engine on load demand or fault condition.
- System alarms are annunciated on the LCD screen (multiple language options available), illuminated LED and audible sounder.
- The event log will record 250 events to facilitate easy maintenance. An extensive number of fixed and flexible monitoring, metering and protection features are included as well as comprehensive communication and system expansion options.



The Reliable Supplier for Power System Solution

Documents

Engine parts manual and original data	Generator set maintenance record manual
Alternator original data	Generator set instruction manual
Controller system original data	Generator combination certificate
Generator set factory test report	

Optional

Engine	Controller System
Water heater	Compartment operation remote control system
Fuel heater	With three remote control screen
Oil heater	Auto Transfer Switch
Secondary silencer	Multiple units are automatically connected in synchronize
Water separator	Centralized monitoring
Alternator	Others
Anti condensation heater	Separate fuel Tank
Anti condensation neater	Separate ruei rank
Permanent magnet generator (PMG)	Buried storage tank
	·
Permanent magnet generator (PMG)	Buried storage tank
Permanent magnet generator (PMG)Drop CT(Paralleling)	Buried storage tank Fully automatic oil supply system
 Permanent magnet generator (PMG) Drop CT(Paralleling) Other alternator temperature rise level 	 Buried storage tank Fully automatic oil supply system Remote water tank
 Permanent magnet generator (PMG) Drop CT(Paralleling) Other alternator temperature rise level Stator winding temperature sensor RTD 	 Buried storage tank Fully automatic oil supply system Remote water tank Waterproof Type genset

Service Commitment

- The products provided are all new products. each gensets undergoes strict factory inspection.
- Products are provided with "three guarantees" service, the period is 12 months after the unit is adjusted and the accumulated running time is 1000 hours, whichever comes first.
- The services and accessories of products can be obtained from the after-sales service department (86-510-83781999-1009).





E-Mail: info@rcgpower.com

We reserve the right to make changes in model, technical specification, color, configuration and accessories without prior notice. Please contact the us before ordering.

