

The Reliable Supplier for Power System Solution



Ambient reference conditions: 1,000 mbar, 25 °C, 60% relative humidity Standby Power Standby duty, operation under variable load, without

Prime Power-Continuous duty operation, under variable load 24/24h

DIESEL GENERATOR SETS

R-CC Series Powered by CCEC Engines

R-CC350D5/S

50

Output Ratings

Three-Phase, 50Hz, 1500RPM					
Quitaut	Prime Power		Standby Power		
Output	350 kVA / 280 kW		385 kVA / 308 kW		
Voltage (V)	Frequency (Hz)	Current(A)		Power Factor	
380/220	50	475		0.8	
400/230	50	451		0.8	
415/240	50		435	0.8	

Performance Data

Engine Brand	& Model	CCEC & NTA855-G2A	
Alternator Bran	d & Model	STAMFORD & S4L1D-E4	
Control Sy	stem	DSE7320 / DSE8610	
Circuit Breaker Type (Standard)		3 Pole MCCB	
Fuel Consumption (l/hr)	100% Load	71.9	
	75% Load	54.9	
	50% Load	38.9	
	25% Load	21.8	

Features

over load.

1)

2)

3)

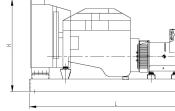
Strong power, high torque, easy to maintain, easy to start;

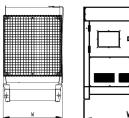
-10% over load permissible 1 hour/12 hours

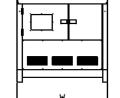
- Low noise. low emissions:
- Cabinet made of high quality sheet metal, corrosion-resistant, scratch-resistant;
- Canopy sealing performance, high waterproof, dust-proof, rain, dust and other difficult to access;
- Omni-directional control, easy connection and simple;
- Cranes, fork, pull, drag, easy transportation;
- ≥8-hour fuel tanks;
- With 50°C radiator

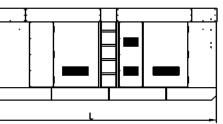
Dimensions and Weights

Content		Open Sets	Soundproof Sets
Dimensions: (mm)	L	3000	3950
	W	1120	1450
	Н	1950	2060
Weight (kg)		3100	3900











The Reliable Supplier for Power System Solution

Engine Brand / Model & CCEC / NTA855-G2A

No. of Cylinders / Alignment	6 / In Line	Gross Engine	Prime	312
Cycle	4 Stroke	Power (kW)	Standby	343
Bore / Stroke	140 mm / 152 mm	Compression Ratio		14:1
Induction	TCA	Displacement (L)		14
Cooling Method	Water	Governing Type		Electronic
Lubricant Oil	15W40-CF4	Net weight (kg)		1410
Lubricant Oil Capacity(L)	38.6	Coolant Capacity(L)		20.8

Alternator Brand / Model & STAMFORD / S4L1D-E4

Rated Capacity(kVA)	350	A.V.R. Model	AS440
Rated Power(kW)	280	Voltage Regulation (no load- full load)	± 1.0%
THF(BS EN60034 – 1)	<2%	Underspeed Protection	Standard
Bearing Number	Single	Protection	IP23
Windings	100% Copper	Phase Sequence	A(U), B(V), C(W)
Silicon Steel Core Processing	One Piece Punching	TIF(NEMA MG 1-22)	<50
Insulation Class	Н	Excitation System	Self-excited, SHUNT
Winding Pitch	2/3	Ambient Temp.	40°C
Amortisseur Winding	Full	Stator Rated Temp.	125 °C

Control System:



DSE7320

* *	DEEP SEA ELECTRONICS	DREORTO BRIEDORN MAUTO SHUDORN MARM MORENES AFRE Encare HUNING
		© •

DSE8610

- Monitoring an extensive number of engine parameters, the modules will display warnings, shutdown and engine status information on the back-lit LCD screen, illuminated LEDs, remote PC and via SMS text alerts (with external modem).
- The DSE7320 will also monitor the mains (utility) supply. The modules include USB, RS232 and RS485 ports as well as dedicated DSENet® terminals for system expansion.
- Both modules are compatible with electronic (CAN) and non-electronic (magnetic pick-up/alternator sensing) engines and offer an extensive number of flexible inputs, outputs and extensive engine protections so the system can be easily adapted to meet the most demanding industry requirements.
- The extensive list of features includes enhanced event and performance monitoring.
- The DSE8610 is an easy to use multi-generator loadshare system, designed to synchronise up to 32 generators including electronic and non-electronic engines.
- The DSE8610 monitors the generator and indicates operational status and fault conditions, automatically starting or stopping the engine on load demand or fault condition.
- System alarms are annunciated on the LCD screen (multiple language options available), illuminated LED and audible sounder.
- The event log will record 250 events to facilitate easy maintenance. An extensive number of fixed and flexible monitoring, metering and protection features are included as well as comprehensive communication and system expansion options.

RCGP57WER

The Reliable Supplier for Power System Solution

Documents

- Engine parts manual and original data
- Alternator original data
- Controller system original data
- Generator set factory test report

- Generator set maintenance record manual
- Generator set instruction manual
- Generator combination certificate

Optional

Engine	Controller System
Water heater	Compartment operation remote control system
• Fuel heater	With three remote control screen
Oil heater	Auto Transfer Switch
Secondary silencer	Multiple units are automatically connected in synchronize
Water separator	Centralized monitoring
Alternator	Others
Anti condensation heater	Separate fuel Tank
 Permanent magnet generator (PMG) 	Buried storage tank
• Drop CT(Paralleling)	Fully automatic oil supply system
Other alternator temperature rise level	Remote water tank
 Stator winding temperature sensor RTD 	Waterproof Type genset
Bearing temperature sensor RTD	Trailer Type genset
• Air filter	Soundproof Type genset
	Open Type genset

Service Commitment

- The products provided are all new products. each gensets undergoes strict factory inspection.
- Products are provided with "three guarantees" service, the period is 12 months after the unit is adjusted and the accumulated running time is 1000 hours, whichever comes first.
- The services and accessories of products can be obtained from the after-sales service department (86-510-83781999-1009).





E-Mail: info@rcgpower.com

We reserve the right to make changes in model,

technical specification, color, configuration and accessories without prior notice. Please contact the us before ordering.