



DIESEL GENERATOR SETS

R-P Series
Powered by Perkins Engines

R-P300D5/S

50₄₇

- Ambient reference conditions: 1,000 mbar, 25°C, 60% relative humidity
- Standby Power Standby duty, operation under variable load, without Over load:
- 3) Prime Power-Continuous duty operation, under variable load 24/24h
 -10% over load permissible 1 hour/12 hours

Output Ratings

		- ,		
Output	Prime Power		Standby Power	
Output	300kVA / 240kW		330kVA / 264kW	
Voltage (V)	Frequency (Hz)	Curi	rent(A)	Power Factor
380/220	50		456	0.8
400/230	50		433	0.8
415/240	50		417	0.8

Three-Phase, 50Hz, 1500RPM

Features

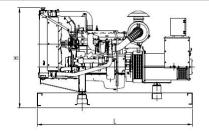
- Strong power, high torque, easy to maintain, easy to start;
- Low noise, low emissions;
- Cabinet made of high quality sheet metal, corrosion-resistant, scratch-resistant;
- Canopy sealing performance, high waterproof, dust-proof, rain, dust and other difficult to access;
- Omni-directional control, easy connection and simple;
- Cranes, fork, pull, drag, easy transportation;
- ≥8-hour fuel tanks;
- Open type with 40°C radiator, Soundproof type with 50°C radiator

Performance Data

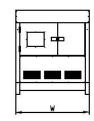
Engine Bra	nd & Model	Perkins & 1506A-E88TAG5
Alternator Brand & Model		Leroy Somer & TAL-A46-F
Control System		DSE7320 / DSE8610
Circuit Breaker Type(Standard)		3 Pole MCCB
Fuel	100% Load	73
Consumption	75% Load	65
(l/hr)	50% Load	48
(1/111)	25% Load	33

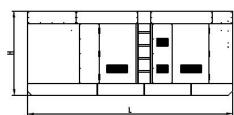
Dimensions and Weights

C	Content	Open Sets	Soundproof Sets
	L	2650	3730
Dimensions: (mm)	W	955	1450
	Н	1680	1910
We	eight (kg)	2600	3400











Engine Brand / Model & Perkins / 1506A-E88TAG5

No. of Cylinders / Alignment	6 / In Line	Gross Engine	Prime	273
Cycle	4 Stroke	Power (kW) Standby		299
Bore / Stroke	112 mm / 149 mm	Compression Ratio		16.1 : 1
Induction	TA	Displacement (L)		8.8
Cooling Method	Water	Governing Type		ECM
Lubricant Oil	15W40-CF4	Net weight (kg)		807.7
Lubricant Oil Capacity(L)	41	Coolant Capacity (L)		25

Alternator Brand / Model & Leroy Somer / TAL-A46-F

Rated Capacity (kVA)	300	A.V.R. Model	R150
Rated Power(kW)	240	Voltage Regulation (no load- full load)	± 1.0%
THF(BS EN60034 – 1)	<2%	Underspeed Protection	Standard
Bearing Number	Single	Protection	IP23
Windings	100% Copper	Phase Sequence	A(U), B(V), C(W)
Silicon Steel Core Processing	One Piece Punching	TIF(NEMA MG 1-22)	<50
Insulation Class	Н	Excitation System	Self-excited,
Ilisulation Class	11	Excitation System	SHUNT
Winding Pitch	2/3	Ambient Temp.	50 °C
Amortisseur Winding	Full	Stator Rated Temp.	125 °C

PC and via SMS text alerts (with external modem).

demanding industry requirements.

Control System:



DSE7320

- The DSE8610 is an easy to use multi-generator loadshare system, designed to synchronise up to 32 generators including electronic and non-electronic

The extensive list of features includes enhanced event and performance monitoring.

Monitoring an extensive number of engine parameters, the modules will display warnings, shutdown and engine status information on the back-lit LCD screen, illuminated LEDs, remote

RS485 ports as well as dedicated DSENet® terminals for system expansion. Both modules are compatible with electronic (CAN) and non-electronic (magnetic

The DSE7320 will also monitor the mains (utility) supply. The modules include USB, RS232 and

pick-up/alternator sensing) engines and offer an extensive number of flexible inputs, outputs and extensive engine protections so the system can be easily adapted to meet the most

- The DSE8610 monitors the generator and indicates operational status and fault conditions, automatically starting or stopping the engine on load demand or fault condition.
- System alarms are annunciated on the LCD screen (multiple language options available), illuminated LED and audible sounder.
- The event log will record 250 events to facilitate easy maintenance. An extensive number of fixed and flexible monitoring, metering and protection features are included as well as comprehensive communication and system expansion options.



DSE8610



The Reliable Supplier for Power System Solution

Documents

Engine parts manual and original data	Generator set maintenance record manual
Alternator original data	Generator set instruction manual
Controller system original data	Generator combination certificate
Generator set factory test report	

Optional

Engine	Controller System
Water heater	Compartment operation remote control system
Fuel heater	With three remote control screen
Oil heater	Auto Transfer Switch
Secondary silencer	Multiple units are automatically connected in synchronize
Water separator	Centralized monitoring
Alternator	Others
Anti condensation heater	Separate fuel Tank
Anti condensation neater	Separate ruei rank
Permanent magnet generator (PMG)	Buried storage tank
	·
Permanent magnet generator (PMG)	Buried storage tank
Permanent magnet generator (PMG)Drop CT(Paralleling)	Buried storage tank Fully automatic oil supply system
 Permanent magnet generator (PMG) Drop CT(Paralleling) Other alternator temperature rise level 	 Buried storage tank Fully automatic oil supply system Remote water tank
 Permanent magnet generator (PMG) Drop CT(Paralleling) Other alternator temperature rise level Stator winding temperature sensor RTD 	 Buried storage tank Fully automatic oil supply system Remote water tank Waterproof Type genset

Service Commitment

- The products provided are all new products. each gensets undergoes strict factory inspection.
- Products are provided with "three guarantees" service, the period is 12 months after the unit is adjusted and the accumulated running time is 1000 hours, whichever comes first.
- The services and accessories of products can be obtained from the after-sales service department (86-510-83781999-1009).





E-Mail: info@rcgpower.com

We reserve the right to make changes in model, technical specification, color, configuration and accessories without prior notice. Please contact the us before ordering.

