



Ratings at 0.8 power factor

- 1) Ambient reference conditions: 1,000 mbar, 27°C, 30% relative humidity
- Standby Power Standby duty, operation under variable load, without over load:
- 3) Prime Power-Continuous duty operation, under variable load 24/24h
 -10% over load permissible 1 hour/12 hours

Features

- Strong power, high torque, easy to maintain, easy to start;
- Low noise, low emissions;
- Cabinet made of high quality sheet metal, corrosion-resistant, scratch-resistant;
- Canopy sealing performance, high waterproof, dust-proof, rain, dust and other difficult to access;
- Omni-directional control, easy connection and simple;
- Cranes, fork, pull, drag, easy transportation;
- Open Type with 40°C radiator, Soundproof type with 50°C radiator
- Without base frame fuel tank.

DIESEL GENERATOR SETS

R-JM Series Powered by MITSUBISHI Engines

R-JM1250D5/S

50...

Output Ratings

Three-Phase, 50Hz, 1500RPM			
Output	Prime Power	Standby Power	
	1250 kVA / 1000 kW	1375 kVA / 1100 kW	

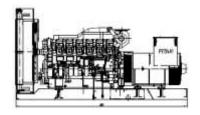
Voltage (V)	Frequency (Hz)	Current(A)	Power Factor
380/220	50	1899	0.8
400/230	50	1804	0.8
415/240	50	1739	0.8

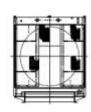
Performance Data

Engine Brand & Model		MITSUBISHI &
Engine Brand	& Model	S12R-PTA
Alternator Brand	l 9 Madal	Leroy Somer & LSA
Allemator Branc	a a model	50.2M6
Control Sys	stem	DSE7320 / DSE8610
Circuit Breaker Type (Optional)		3 Pole MCCB
		3 Pole ACB
	110% Load	1
Fuel Consumption	100% Load	266.3
(l/hr)	75% Load	/
	50% Load	/

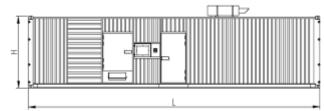
Dimensions and Weights

Content		Open Sets	Soundproof Sets(40HP)
	L	4450	12192
Dimensions: (mm)	W	2000	2435
	Н	2220	2896
Wei	ights (kg)	10000	11500











Engine Brand / Model: MITSUBISHI / S12R-PTA

No. of Cylinders / Alignment	12 / In V	Gross Engine	Prime	1080
Cycle	4 Stroke Power (kW) Standby		1190	
Bore / Stroke 170 mm / 180 mm Compression Ratio		14 : 1		
Induction	TC	Displacement (L)		49.03
Cooling Method	poling Method Water Governing Type		Electric	
Lubricant Oil	15W40-CF4 Upgrade	Net weight (kg)		5350
Lubricant Oil Capacity (L)	180	Coolant Capacity (L)		335

Alternator Brand / Model & Leroy Somer / LSA 50.2M6

Rated Capacity (kVA) 1250		A.V.R. Model	D350
Rated Power (kW)	1000	Voltage Regulation (no load- full load)	± 1.0%
THF(BS EN60034 – 1)	<2%	Underspeed Protection	Standard
Bearing Number	Single	Protection	IP23
Windings	100% Copper	Phase Sequence	A(U), B(V), C(W)
Silicon Steel Core Processing	One Piece Punching	TIF(NEMA MG 1-22)	<50
Insulation Class	н	Excitation System	Self-excited, SHUNT
Winding Pitch	2/3	Ambient Temp	50 °C
Amortisseur Winding	Full	Stator Rated Temp	125 °C

Control System:



DSE7320

- Monitoring an extensive number of engine parameters, the modules will display warnings, shutdown and engine status information on the back-lit LCD screen, illuminated LEDs, remote PC and via SMS text alerts (with external modem).
- The DSE7320 will also monitor the mains (utility) supply. The modules include USB, RS232 and RS485 ports as well as dedicated DSE Net® terminals for system expansion.
- Both modules are compatible with electronic (CAN) and non-electronic (magnetic pick-up/alternator sensing) engines and offer an extensive number of flexible inputs, outputs and extensive engine protections so the system can be easily adapted to meet the most demanding industry requirements.
- The extensive list of features includes enhanced event and performance monitoring.



DSE8610

- The DSE8610 is an easy to use multi-generator loadshare system, designed to synchronise up to 32 generators including electronic and non-electronic engines.
- The DSE8610 monitors the generator and indicates operational status and fault conditions, automatically starting or stopping the engine on load demand or fault condition.
- System alarms are annunciated on the LCD screen (multiple language options available), illuminated LED and audible sounder.
- The event log will record 250 events to facilitate easy maintenance. An extensive number of fixed and flexible monitoring, metering and protection features are included as well as comprehensive communication and system expansion options.



The Reliable Supplier for Power System Solution

Documents

•	Engine parts manual and original data	•	Generator set maintenance record manual
•	Alternator original data	•	Generator set instruction manual
•	Controller system original data	•	Generator combination certificate
•	Generator set factory test report		

Optional

Engine	Controller System
Water heater	Compartment operation remote control system
Fuel heater	With three remote control screen
Oil heater	Auto Transfer Switch
Secondary silencer	Multiple units are automatically connected in synchronize
Water separator	Centralized monitoring
Alternator	Others
Anti condensation heater	Separate fuel Tank
Permanent magnet generator (PMG)	Buried storage tank
Drop CT(Paralleling)	Fully automatic oil supply system
Other alternator temperature rise level	Remote water tank
Stator winding temperature sensor RTD	Waterproof Type genset
Bearing temperature sensor RTD	Trailer Type genset
Air filter	Soundproof Type genset
	Open Type genset

Service Commitment

- The products provided are all new products. each gensets undergoes strict factory inspection.
- Products are provided with "three guarantees" service, the period is 12 months after the unit is adjusted and the accumulated running time is 1000 hours, whichever comes first.
- The services and accessories of products can be obtained from the after-sales service department (86-510-83781999-1009).





E-Mail: info@rcgpower.com

We reserve the right to make changes in model, technical specification, color, configuration and accessories without prior notice. Please contact the us before ordering.

