



# DIESEL GENERATOR SETS

R-CC Series
Powered by CCEC Engines

R-CC1250D5/S

50...

- 1) Ambient reference conditions: 1,000 mbar, 25°C, 60% relative humidity
- Standby Power Standby duty, operation under variable load, without over load;
- 3) Prime Power-Continuous duty operation, under variable load 24/24h
   -10% over load permissible 1 hour/12 hours

## **Output Ratings**

Prime Power Standby Power	T	hree-Phase, 50Hz,	1500RPM
Output	Output	Prime Power	Standby Power
Output 1250 kVA / 1000 kW 1375 kVA / 1100 kV	Output	1250 kVA / 1000 kW	1375 kVA / 1100 kW

Voltage (V)	Frequency (Hz)	Current(A)	Power Factor
380/220	50	1899	0.8
400/230	50	1804	0.8
415/240	50	1739	0.8

#### **Features**

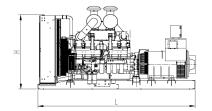
- Strong power, high torque, easy to maintain, easy to start;
- Low noise, low emissions;
- Cabinet made of high quality sheet metal, corrosion-resistant, scratch-resistant;
- Canopy sealing performance, high waterproof, dust-proof, rain, dust and other difficult to access;
- Omni-directional control, easy connection and simple;
- Cranes, fork, pull, drag, easy transportation;
- ≥8-hour fuel tanks;
- With 50°C radiator


#### **Performance Data**

Engine Brand & Model		CCEC & QSK38-G5
Alternator Brand & Model		Leroy Somer &
		LSA 50.2 M6
Control System		DSE7320 / DSE8610
Circuit Breaker Type (Optional)		3 Pole MCCB
		3 Pole ACB
Food	100% Load	274
Fuel	75% Load	206
Consumption (l/hr)	50% Load	154
	25% Load	81

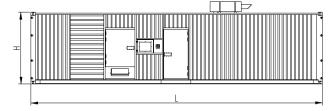
# **Dimensions and Weights**

Content		Open Sets	Soundproof Sets (40HP)
	L	5500	12192
Dimensions: (mm)	W	2180	2435
	Н	2520	2896
We	eight (kg)	11000	13000











## Engine Brand / Model & CCEC / QSK38-G5

No. of Cylinders / Alignment	12 / V	Gross Engine	Prime	1107
Cycle	4 Stroke	Power (kW)	Standby	1224
Bore / Stroke	159 mm / 159 mm	Compression Ratio		15:1
Induction	TCA	Displacement (L)		37.7
Cooling Method	Water	Governing Type		Electronic
Lubricant Oil	15W40-CF4	Net weight (kg)		4100
Lubricant Oil Capacity(L)	170.3	Coolant Capacity (L)		106

## Alternator Brand / Model & Leroy Somer / LSA 50.2 M6

Rated Capacity (kVA)	1250	A.V.R. Model	D350
Rated Power(kW)		Voltage Regulation (no load- full load)	± 1.0%
THF(BS EN60034 – 1)	<2%	Underspeed Protection	Standard
Bearing Number	Single	Protection	IP23
Windings	100% Copper	Phase Sequence	A(U), B(V), C(W)
Silicon Steel Core Processing	One Piece Punching	TIF(NEMA MG 1-22)	<50
Insulation Class	H Excitation System		Self-excited,
IIISulation Class	П	Excitation System	SHUNT
Winding Pitch	2/3	Ambient Temp.	40°C
Amortisseur Winding	Full	Stator Rated Temp.	125 °C

## **Control System:**



**DSE7320** 

- Monitoring an extensive number of engine parameters, the modules will display warnings, shutdown and engine status information on the back-lit LCD screen, illuminated LEDs, remote PC and via SMS text alerts (with external modem).
- The DSE7320 will also monitor the mains (utility) supply. The modules include USB, RS232 and RS485 ports as well as dedicated DSENet® terminals for system expansion.
- Both modules are compatible with electronic (CAN) and non-electronic (magnetic pick-up/alternator sensing) engines and offer an extensive number of flexible inputs, outputs and extensive engine protections so the system can be easily adapted to meet the most demanding industry requirements.
- The extensive list of features includes enhanced event and performance monitoring.



**DSE8610** 

- The DSE8610 is an easy to use multi-generator loadshare system, designed to synchronise up to 32 generators including electronic and non-electronic engines.
- The DSE8610 monitors the generator and indicates operational status and fault conditions, automatically starting or stopping the engine on load demand or fault condition.
- System alarms are annunciated on the LCD screen (multiple language options available), illuminated LED and audible sounder.
- The event log will record 250 events to facilitate easy maintenance. An extensive number of fixed and flexible monitoring, metering and protection features are included as well as comprehensive communication and system expansion options.



#### The Reliable Supplier for Power System Solution

#### **Documents**

Engine parts manual and original data	Generator set maintenance record manual
Alternator original data	Generator set instruction manual
Controller system original data	Generator combination certificate
Generator set factory test report	

## **Optional**

Engine	Controller System
Water heater	Compartment operation remote control system
Fuel heater	With three remote control screen
Oil heater	Auto Transfer Switch
Secondary silencer	Multiple units are automatically connected in synchronize
Water separator	Centralized monitoring
Alternator	Others
Anti condensation heater	Separate fuel Tank
Permanent magnet generator (PMG)	Buried storage tank
Drop CT( Paralleling)	Fully automatic oil supply system
Other alternator temperature rise level	Remote water tank
<ul><li>Other alternator temperature rise level</li><li>Stator winding temperature sensor RTD</li></ul>	<ul><li>Remote water tank</li><li>Waterproof Type genset</li></ul>
'	
Stator winding temperature sensor RTD	Waterproof Type genset

#### **Service Commitment**

- The products provided are all new products. each gensets undergoes strict factory inspection.
- Products are provided with "three guarantees" service, the period is 12 months after the unit is adjusted and the accumulated running time is 1000 hours, whichever comes first.
- The services and accessories of products can be obtained from the after-sales service department (86-510-83781999-1009).





E-Mail: info@rcgpower.com

We reserve the right to make changes in model, technical specification, color, configuration and accessories without prior notice. Please contact the us before ordering.

