



- 1) Ambient reference conditions: 1,000 mbar, 25°C, 60% relative humidity
- Standby Power Standby duty, operation under variable load, without Over load;
- Prime Power-Continuous duty operation, under variable load 24/24h
   -10% over load permissible 1 hour/12 hours

#### **Features**

- Strong power, high torque, easy to maintain, easy to start;
- Low noise, low emissions;
- Cabinet made of high quality sheet metal, corrosion-resistant, scratch-resistant;
- Canopy sealing performance, high waterproof, dust-proof, rain, dust and other difficult to access;
- Omni-directional control, easy connection and simple;
- Cranes, fork, pull, drag, easy transportation;
- ≥8-hour fuel tanks;
- Open type with 40°C radiator, Soundproof type with 50°C radiator

### **DIESEL GENERATOR SETS**

R-V Series
Powered by VOLVO Engines

R-V200D5/S

**50**<sub>Hz</sub>

## **Output Ratings**

7	Three-Phase, 50	OHz,	1500R	PM
Output	Prime Power		Sta	ndby Power
Output	200 kVA / 160 kW		220	kVA / 176 kW
Voltage (V)	Frequency (Hz)	Cur	rent(A)	Power Factor

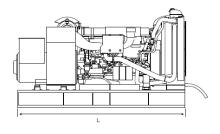
Voltage (V)	Frequency (Hz)	Current(A)	Power Factor
380/220	50	304	0.8
400/230	50	289	0.8
415/240	50	278	0.8

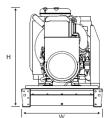
#### **Performance Data**

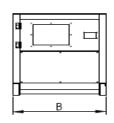
Engine Brand	& Model	VOLVO & TAD753GE
Alternator Bran	d & Model	Leroy Somer &
Alternator Brand & Model		TAL-A44-M
Control Sy	stem	DSE4620 / DSE8610
Circuit Breaker Typ	oe (Standard)	3 Pole MCCB
Final	100% Load	41.6
Fuel	75% Load	30.9
Consumption (l/hr)	50% Load	20.9
(7/111)	25% Load	11.0

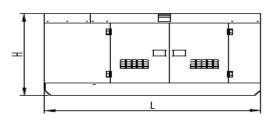
# **Dimensions and Weights**

C	Content	Open Sets	Soundproof Sets
	L	2500	3420
Dimensions: (mm)	W	1100	1100
	Н	1618	1763
We	eight (kg)	1800	2350











## **Engine Brand / Model & VOLVO / TAD753GE**

No. of Cylinders / Alignment	6 / In Line	Gross Engine	Prime	173
Cycle	4 Stroke	Power (kW)	Standby	191
Bore / Stroke	108 mm / 130 mm	Compression Ratio		18 : 1
Induction	NA	Displacement (L)		7.15
Cooling Method	Water	Governing Type		Е
Lubricant Oil	15W40-CF4	Net weight (kg)		764
Lubricant Oil Capacity (L)	31	Coolant Capacity (L	)	37

## Alternator Brand / Model & Leroy Somer / TAL-A44-M

Rated Capacity (kVA)	200	A.V.R. Model	R120
Rated Power (kW)	160	Voltage Regulation (no load- full load)	± 1.0%
THF(BS EN60034 – 1)	<2%	Underspeed Protection	Standard
Bearing Number	Single	Protection	IP23
Windings	100% Copper	Phase Sequence	A(U), B(V), C(W)
Silicon Steel Core Processing	One Piece Punching	TIF(NEMA MG 1-22)	<50
Insulation Class	Н	Excitation System	Self-excited,
IIISUIAUOII CIASS	П	Excitation System	SHUNT
Winding Pitch	2/3	Ambient Temp.	50 °C
Amortisseur Winding	Full	Stator Rated Temp.	125 °C

## **Control System:**



**DSE4620** 

THE LATINGE CONTINUES OF THE LATINGE CONTINUES

**DSE8610** 

- Monitoring engine speed, oil pressure, coolant temperature, frequency, voltage, current, power and fuel level, the modules will give comprehensive engine and alternator protection. This will be indicated on the largest back-lit LCD icon display in its class via an array of warning, electrical trip and shutdown alarms.
- Alternator sensing, engine support for diesel, gas and petrol engines all in one variant. With a number of flexible inputs, outputs and protections, the modules can be easily adapted to suit a wide range of applications including lighting towers with the added option for staged loading outputs.
- Through USB Communication both modules can be easily configured using the DSE Configuration Suite PC Software or can be fully configured through the module's front panel editor.
- The DSE8610 is an easy to use multi-generator loadshare system, designed to synchronise up to 32 generators including electronic and non-electronic engines.
- The DSE8610 monitors the generator and indicates operational status and fault conditions, automatically starting or stopping the engine on load demand or fault condition.
- System alarms are annunciated on the LCD screen (multiple language options available), illuminated LED and audible sounder.
- The event log will record 250 events to facilitate easy maintenance. An extensive number of fixed and flexible monitoring, metering and protection features are included as well as comprehensive communication and system expansion options.



#### The Reliable Supplier for Power System Solution

#### **Documents**

•	Engine parts manual and original data	•	Generator set maintenance record manual
•	Alternator original data	•	Generator set instruction manual
•	Controller system original data	•	Generator combination certificate
•	Generator set factory test report		

# **Optional**

Engine	Controller System
Water heater	Compartment operation remote control system
Fuel heater	With three remote control screen
Oil heater	Auto Transfer Switch
Secondary silencer	Multiple units are automatically connected in synchronize
Water separator	Centralized monitoring
Alternator	Others
Anti condensation heater	Separate fuel Tank
Permanent magnet generator (PMG)	Buried storage tank
Drop CT( Paralleling)	Fully automatic oil supply system
<ul><li>Drop CT( Paralleling)</li><li>Other alternator temperature rise level</li></ul>	<ul><li>Fully automatic oil supply system</li><li>Remote water tank</li></ul>
Other alternator temperature rise level	Remote water tank
<ul> <li>Other alternator temperature rise level</li> <li>Stator winding temperature sensor RTD</li> </ul>	<ul><li>Remote water tank</li><li>Waterproof Type genset</li></ul>

### **Service Commitment**

- The products provided are all new products. each gensets undergoes strict factory inspection.
- Products are provided with "three guarantees" service, the period is 12 months after the unit is adjusted and the accumulated running time is 1000 hours, whichever comes first.
- The services and accessories of products can be obtained from the after-sales service department (86-510-83781999-1009).





E-Mail: info@rcgpower.com

We reserve the right to make changes in model, technical specification, color, configuration and accessories without prior notice. Please contact the us before ordering.

